


LET THERE BE**DESIGN.**

FEATURES

- Premium 304 Grade Stainless Steel
- Solid Mount Construction
- Concealed Installation Hardware
- Solid End Cap provided for side opposite to the door for a seamless look

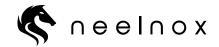


COLLECTION RHYME

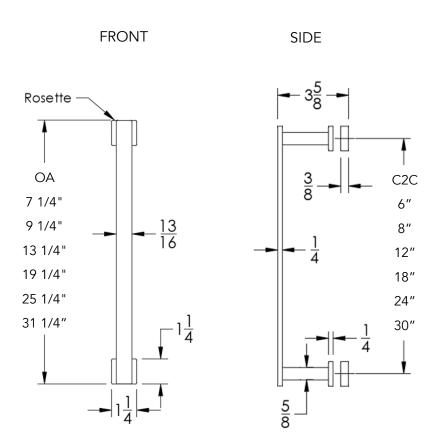
SINGLE DOOR HANDLE

SINGLE DOOR HANDLE

Model		Product	Finishes Available
RHM-SSD-XX-GR Sin		ngle Door Handle	Multiple finishes available. Over 23 finishes to choose from.
finishes	Polished (-P)	Antique Copper (-ACOP)	Polished Gold (-PGLD)
	Brushed (-B)	Polished Brass (-PBRS)	Brushed Copper (-BCOP)
	Brushed Gold (-BGLD)	Matte White (-WHT)	Brushed Rose Gold (-BRGD)
	Matte Black (-BLK)	Brushed Modern Bronze (-BMBRZ)	Brushed Black (-BRBLK)
	Oil Rubbed Bronze (-ORB)	Glossy White (-GWHT)	Polished Black (-PBLK)
	Brushed Brass (-BBRS)	Polished Rose Gold (-PRGD)	Antique Nickel (-ANKL)
	Brushed Bronze (-BBRZ)	Unlacquered Brass (-UBRS)	Black Nickel (-NKBL)
	Antique Brass (-ABRS)	Polished Nickel (-PNKL)	



OA	C2C	MODEL
7 1/4"	6"	RHM-SSD6-GR
9 1/4"	8"	RHM-SSD8-GR
13 1/4"	12"	RHM-SSD12-GR
19 1/4"	18"	RHM-SSD18-GR
25 1/4"	24"	RHM-SSD24-GR
31 1/4"	30"	RHM-SSD30-GR



Installation Notes: Center to center hole drilling dimension are same as mentioned in column. Diameter of glass hole for installation is 1/2".

Standard hardware supplied can accommodate glass thicknesses 1/4" to 1/2". Please contact us for custom hardware in case glass thickness exceeds 1/2".

Dimensions in inches

NOTE: Dimensions subject to change without notice.